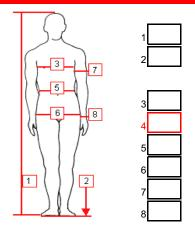
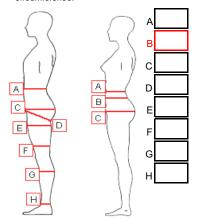
## **SUPERTECH**



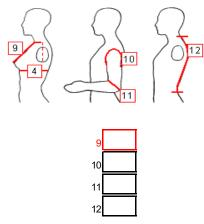
Please take all measurements exactly with normally used shooting underwear - Monard will add what is necessary to achieve an optimum fit.

- 1. HEIGHT Measured Without Shoes
- 2. WEIGHT Measured in underclothing
- 3. CHEST GIRTH The maximum horizontal girth during normal breathing, standing erect, measured over the shoulder blades, under the armpit and across the chest. Normally level with the nipples
- 4. BUST GIRTH (Women only) The horizontal girth of the body, just below the breasts.
- 5. WAIST GIRTH The girth of the natural waistline between the top of the hipbones and the lower ribs, measured when the person breathing normally and standing erect
- 6. HIP GIRTH The horizontal girth measured around the buttocks at the level of maximum circumference.

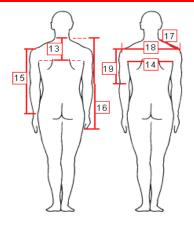


Please take all measurements exactly with normally used shooting underwear - Monard will add what is necessary to achieve an optimum fit.

- 1. HEIGHT Measured Without Shoes
- 2. WEIGHT Measured in underclothing
- A. WAIST GIRTH The girth of the natural waistline between the top of the hipbones and the lower ribs, measured when the person breathing normally and standing erect
- B. HIP GIRTH (Women only) The horizontal girth measured 6-8 cm below the natural waistline at the level of maximum circumference.
- C. SEAT GIRTH The horizontal girth measured around the buttocks at the level of maximum circumference.

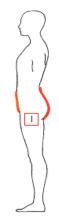


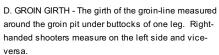
- 7. ARM GIRTH The maximum horizontal girth of the bicep, measured with the elbow bent at 90 degrees and the muscles relaxed.
- 8. WRIST GIRTH The circumference of the wrist measured over the wrist knuckle.
- CHEST HEIGHT (Women only) The distance between the top of the shoulder, close to the neck, and the breast nipple.
- 10. ARMPIT GIRTH The girth of the ampit, measured vertically.
- 11. ELBOW GIRTH The girth of the elbow, measured over the point of the elbow when bent at 90 degrees.12. WAISTLINE HEIGHT The distance between the neck vertebrae and the natural waistline when standing erect.
- 13. NECK LENGTH The distance between the neck vertebrae and the shoulders, measured in a straight line when standing erect.



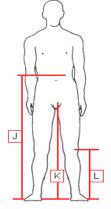
14. BACK WIDTH - The distance between the ampits measured over the shoulder blades.

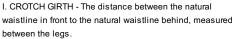
- 15. ARM LENGTH The distance between the top of the shoulder and the wrist knuckle, measured with the arm straight.
- 16. JACKET LENGTH The distance between the neck vertebrae and the bottom of a clenched fist measured with the arms straight.
- 17. SHOULDER WIDTH The distance from the side of the neck to the end of the shoulder.
- 18. TOTAL SHOULDER WIDTH The distance between the ends of the shoulders, measured over the back, following the shape of the body.
- 19. OVERARM LENGTH The distance from the top of the shoulder to the point of the elbow, measured with the elbow bent at 90 degrees.





- E. UPPER LEG GIRTH The maximum horizontal girth measured when standing erect.
- F. MIDDLE LEG GIRTH The maximum horizontal girth measured when standing erect measured 7 9 cm above the knee.
- G. CALF GIRTH The maximum horizontal girth measured when standing erect.
- H. ANKLE GIRTH The maximum horizontal girth measured when standing erect.





- J. TROUSERS LENGTH The distance from the natural waistline to the soles of the feet, measured along the contour of the hip, without shoes.
- K. INSIDE LEG LENGTH The distance between the crotch and the soles of the feet without shoes measured in a vertical line when standing erect with feet slightly apart.
- L. KNEE HEIGHT The distance between the centre of the knee and the soles of the feet without shoes measured vertically.



Complete form and return to: Edinkillie Sport Services 13 Chanonry Crescent FORTROSE IV10 8RH e: info@edinkillie.co.uk

w: www.edinkillie.co.uk

Name	
Street	
City	
Post Code	
Phone	
E-mail	

## **SUPERTECH** SHOOTER Select whether you are; **SHAPE OF SHOULDERS** Select the shape of each shoulder, as seen from the front. Right Handed Left Handed **BODY SHAPE** Select gender and body shape - front and back. Male Female **CHOICE OF COLOURS COLOURS** SUPERTEX LEATHER L PINK 17 17 24 1 9 MAROON 2 25 10 18 12 13 WHITE Α 26 3 19 11 8 YELLOW G 4 12 20 27 4 14 11 GREEN 22 5 13 21 15 5 PURPLE 6 14 22 10 SUPERTEX 7 15 23 BLUE 8 16 BLACK Piping/Tubing - Jacket RED 1 10 11 18 2 GREY 2 8 11 ORANGE 12 17 3 3 12 7 LIME Ρ 4 13 **TEXT** (additional cost) 5 14 13 Name on Jacket Country 16 6 15 7 16 Name on Trousers Country 8 17 6 15 9 18 Piping/Tubing - Trousers ADDITIONAL INFORMATION **OPTIONS** No Offset Top Button\* Metal Buttons (add. Cost) Braces (add. cost)

Belt (add. cost)